# MELCOME I'm so glad you're here!

Hi there! My name is Aly, but my favorite people call me Mrs. Franklin! I am a middle school resource room teacher in Michigan. I spend my time teaching special education math intervention classes, cotaught math intervention classes, and coteaching 6<sup>th</sup>, 7<sup>th</sup>, and 8<sup>th</sup> grade math classes!

My goal with creating Middle School in the Mitten was to share engaging and time saving resources and ideas with busy, world changing teachers like you! All of the activities that are found in my Teachers Pay Teachers store were created for and used with my own students. In fact, I began my TPT journey in 2017, when I shared my first few sets of digital task cards that I was creating for my caseload students!

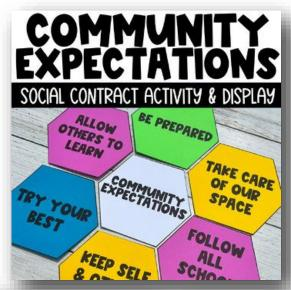
Thank you for your download and support!
I love using What's That as a fun way to teach and review classroom expectations! I created this template to share the fun with you! I hope your students love it as much as mine do!

If you have any questions, please feel free to send me an email at <u>middleschoolinthemitten@gmail.com</u>, and I will try my best to help!


 $^\prime$  $_\odot$ MIDDLE SCHOOL IN THE MITTEN

## OTHER RESOURCES YOU'LL LOVE!

There are so many engaging activities for getting to know your students! Click on the pictures below to check out more of my students' favorites!

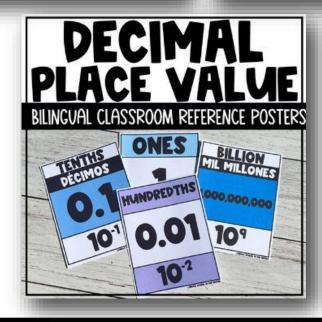


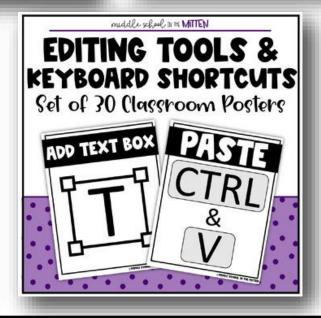












# WHAT'S THAT? ACTIVITY TEMPLATE how I use it in my classroom!

This is my favorite activity for teaching and reviewing expectations and important places in the room! In order to set it up, I take pictures of important places and objects around the room and zoomed in closely on each one. I project the zoomed in pictures and my students were challenged to guess what it was in the classroom. After they guess, I show the correct answer and we discuss the procedure or rule for that object or place. This activity puts a fun twist on talking about expectations and procedures, and I love to use it to review expectations after breaks from school!



Check out more details about how I use this resource in this blog post! Click the cover to check it out!

# CLICK THE COMPUTER SCREEN TO GET YOUR COPY!

You'll get clear directions and template slides- all you need to do is add your pictures and descriptions!



## LOVE THIS RESOURCE?

## I'm so glad!

Leave a Review! — I love hearing about how my products have helped you or your students. Please take a moment to leave a review under the 'My Purchases' tab on TPT!

Follow Me! — If this resource was your jam, click here to follow my TPT store! I have hundreds of products that will be useful and engaging in your classroom! My goal with creating Middle School in the Mitten was to share engaging and time saving resources and ideas with busy, world changing teachers like you!

Tag me on Instagram! — I love seeing my products in classrooms around the world! After using these posters in your classroom set up, snap a photo and tag @middleschoolinthemitten! I can't wait to see!

Lastly, <u>check out my website</u> for more teacher time savers, tips, and resources!

## THANK YOU!

Thank you so much for your support! I hope you find this resource useful in your classroom! Please remember to leave feedback to earn TpT credits which can be used towards future purchases. Follow me on TpT to be notified when new resources are added! If you have questions or concerns, please email me at MiddleSchoolintheMitten@gmail.com.



### - ary franklin

Thank you for respecting my work!

© 2021 Aly Franklin: Middle School in the Mitten. All rights reserved. Purchase of this digital resource entitles the purchaser the right to reproduce the pages in limited quantities for single classroom use only, in print or secure learning management system (LMS). Duplication for an entire school, entire school system, or commercial purposes is strictly forbidden without written permission from the publisher.

Copying any part of this product and placing it on the internet in any form (even a personal/classroom website) is strictly forbidden and is a violation of the Digital Millennium Copyright Act (DMCA). These items can be picked up in a google search and then shared worldwide for free.

#### CLIP ART AND GRAPHICS CREDITS

























#### You may:

Use this item for personal/student use in a single classroom.

Purchase additional licenses at a discount for others to enjoy this resource. Post this item to Google Classroom for use

by your personal students.

Enjoy this resource for years to come (check back for updated versions)!

You many not:

Give this resource to your friends or colleggues.

Copy this item for use by others Post this item on a website for download. This includes personal websites, classroom websites, Weebly, Amazon Inspire, etc. Post this item for any like copy for sale or for free.